

2021 1 99 2021 1 20

3

4



Foreword

I R PP E P 7 ,

C G B EP C

 $G ext{ } F ext{ } S ext{ } ^{10}$

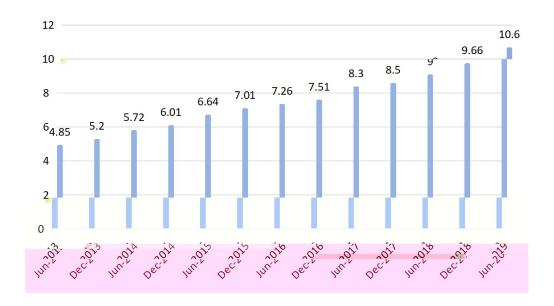
G E

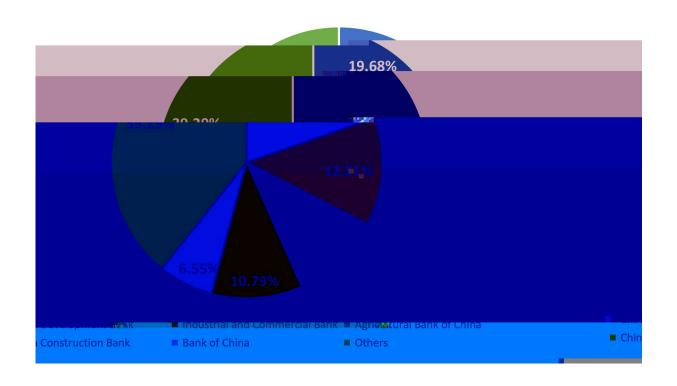
¹⁰ :// . . . / /130721/3133045/ .

1.1 Green Financial Products and Market

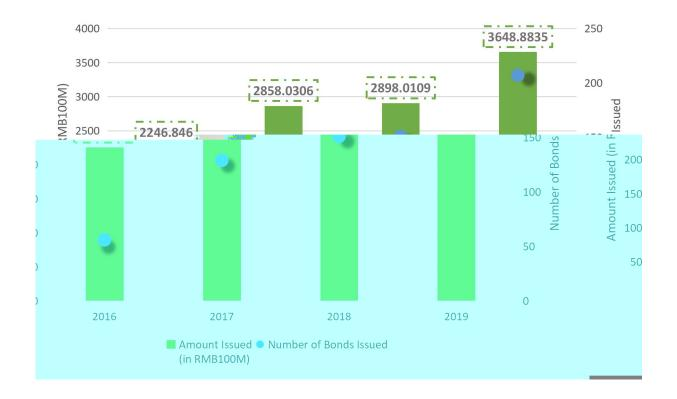
Green Credits

 ^{11}I CBIRC 80% C . T 21 21 C , AΙ C , , A \boldsymbol{C} CCB , BC, C Н BGB, IP DB , P SB , CCZВ BC ^{12}W X., P C G F D /R B : RH . 2019: 76 C FP





Green Bonds



^{. . . / /2018/10/10/ 51172 7836535.}



Green Insurance

E P L I (CEPLI) *C* R

 :// .
 .
 /
 /
 /
 /

 15 R
 B
 PBOC, C
 G
 F
 P
 R
 2018 [R B
 :

 C
 F
 P
 H
 . 2019: 175
 :
 .
 .
 .
 .
 .
 .
 .
 .
 .
 .
 .
 .
 .
 .
 .
 .
 .
 .
 .
 .
 .
 .
 .
 .
 .
 .
 .
 .
 .
 .
 .
 .
 .
 .
 .
 .
 .
 .
 .
 .
 .
 .
 .
 .
 .
 .
 .
 .
 .
 .
 .
 .
 .
 .
 .
 .
 .
 .
 .
 .
 .
 .
 .
 .
 .
 .
 .
 .
 .
 .
 .
 .
 .
 .
 .
 .
 .
 .
 .
 .
 .
 .
 .
 .
 .
 .
 .
 .
 .
 .
 .
 .
 .
 .



Green Funds

^{17 :// . . . / 2/2019/0328/ 82840-32784518.} 18 :// . . / .



1.2 Green Finance and Ecological Civilization

^{. / /2020-07/16/ 139215364.} / /2015-05/05/ 2857363.



Green Credits

24



Green Bonds

²⁹ C C*5026636*. / /201601/ 20160108 963561.

/ / / /201805/ 20180515 338154. (2015)

35	://			/	/	/201	703/	2017032	22	60431.				
36														
	://		/	/		/	/	,	/20	1712/P020	17122:	53926	9576	1548



9U HFV

G⁴⁵ T $\begin{array}{cc} E & \\ S & A \end{array}$ OPL $\frac{E}{^{46}}F$ CIRC*2007*. CIRCMI P P (MEP [2013 N .10 D /2018-05/08/ 5289087. OC $E_{47\atop48} \overline{T}$ *2013*. CEPLI

CNY 30,000.

⁴⁹ T

50 S : Z Z (2015) C C : C : 10.1080/14693062.2015.1096231

51 :// . . . / / /201712/20171220 960930.

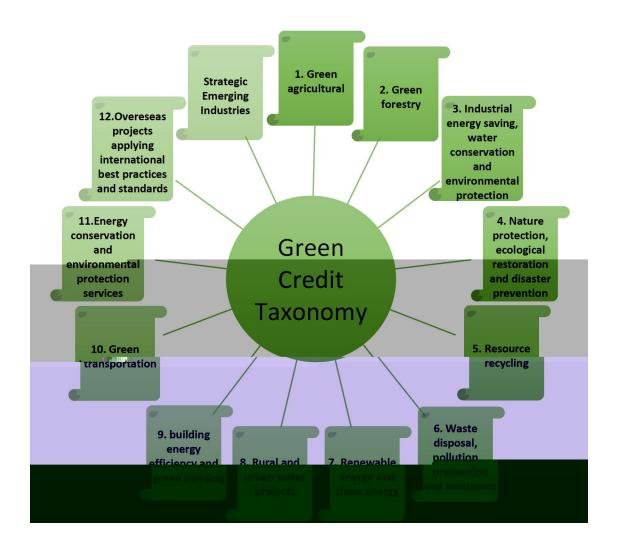
2. National Taxonomies for Green Financial Assets

2.1 Guidelines for Green Credits and Statistics

⁵⁷ *PBOC*, *N* S EPCB1995. $?D = \&G = 057 \quad 563 \quad 6 \quad \&$ =%E4%B8%AD%E5%9B%BD%E4%BA%BA%E6%B0%91%E9%93%B6%E8%A1%8 C%E5%85%B3%E4%BA%8E%E8%B4%AF%E5%BD%BB%E4%BF%A1%E8%B4%B 7%E6%94%BF%E7%AD%96%E4%B8%8E%E5%8A%A0%E5%BC%BA%E7%8E%AF %E5%A2%83%E4%BF%9D&E =&S&S N=0⁵⁸ YE Y ., T GG C D $T = \int J \cdot C$. 2017(1): 26-28. ⁵⁹ GFC. C Y : *A* 2017, ____://___.

⁶⁰ CBRC, N

R G C S , J 2013.





2.2 Catalogue of Green Bond Endorsed Projects



2.3 Green Industry Guidance Catalogue

62 :// . . . / / /201903/20190305 1220625.



2.4 Harmonization of the standards

^{64 :// . . / / / 534 1 -34 5-49 - 09-}

^{8 8 143535} /EN+F .+G +T +M . ?MOD=AJPERES

- 3. Pilot Projects and Regulatory Policies for Green Finance
- 3.1 Pilot Projects and Key Milestones for Green Finance

3.1.1 First batch of green finance pilot zones in 2017

lacktriangle

•

•

•

ullet



3.	1.	2E	Experiences	gained	for	develo	ping	green	finance i	in	pilot	zones
•			up c. ic.iccs	Surreur.	, ~ .	,	איייא	8.00.0	,	,,,,,,,,,,,,,,,,,,,,,,,,,,,,,,,,,,,,,,,	puou	20.00





3.2.1 Monetary Policy

"Guidelines for

Establishing the Green Financial System",



Refinancing Facilities

Micro-Prudential Regulation



Expansion on the range of Green Collaterals

3.2.2 Fiscal Policy

Grants



Government-supported green fund

3.2.3 Non-financial incentives

Environmental Information Disclosure Guidelines

	G S P

4.2 Participating in the NGFS as a Founding Member

 ${0 \atop N} + G \% F S . (2020). \underline{ :// . } -$

(:// . '. / / / / / /47.





4.4 Bilateral and Multilateral Cooperation

72 A GIP

:// . /M . ? =12& =2

73 UK G . UK-C 10 E F D :

. :// . . / / - -10 - - -



4.5 Capacity Building for Green Finance



5. Lessons and Outlook

$ \begin{array}{cccccccccccccccccccccccccccccccccccc$
ullet $ullet$ $$
ullet N
•
•

	•	G B	I G	
	$egin{array}{cccc} N & & L & & L & & & & & & & & & & & & &$	(T	Z D PBOC 22 D .	G 2015)
	$egin{array}{cccc} \bullet & & & & L & & L & & & & & & & & & & &$	(T G	Z D PBOC 22 D . S	G 2015) D
	• F T	O N -	$G \ E$	G D
	S G (2018-2020)	D	V P	$egin{array}{cccc} A & P & & & & & & & & & & & & & & & & &$
	• A	C (I	<i>G</i>	G B
• <i>M</i> • <i>S</i>	F P	C S C	G P	PPP A
•	ı	G E	P	L
•	I I E	G P	W C	L
•	A C	E	C	0
•	R P E	C	S	O

$ \begin{array}{cccccccccccccccccccccccccccccccccccc$
• O C S E E P C O O O O O O O O O O O O O O O O O O
•
$ \begin{array}{cccccccccccccccccccccccccccccccccccc$
$ \begin{array}{cccccccccccccccccccccccccccccccccccc$
• 0
• I O P D G F P • H C P S R S G C M M • J P ' "T F -Y " P
$ \begin{array}{c ccccccccccccccccccccccccccccccccccc$

	• D I R C G F R I P Z G N D • T G N D G F R I P Z • N S U M P T S C G F R P Z G N D
	$\begin{array}{c ccccccccccccccccccccccccccccccccccc$
	$ \begin{array}{cccccccccccccccccccccccccccccccccccc$
	• G • G • D R P C A G C S - P ' B C (T)
	• M E M C D G F R I P Z H, C K, X U A R (T) • M P T S G F R I P Z G E D I R (P)
• P C	$egin{array}{cccccccccccccccccccccccccccccccccccc$

$\begin{array}{cccccccccccccccccccccccccccccccccccc$
$\begin{array}{cccccccccccccccccccccccccccccccccccc$
lacksquare P B R
$\begin{array}{cccccccccccccccccccccccccccccccccccc$
$ \begin{array}{cccccccccccccccccccccccccccccccccccc$
B R H K
0
0
0

C)				
•					
•					
• A		N D	$\frac{S}{G}$	F B	G
• G	E		G F	S	,
• G (P	B E) (201	17):	C	В	G
•					
C	-UK E	F	D	(2017)	T 9